



Material **on-line** para Andalucía para complementar tu libro de texto de inglés Nota para padres/tutores: si quiere más práctica de inglés para sus hijos, solicite el Activity Book de Tiger 3 A - Reinforcement (isbn: 978-0-230-47547-2) o Tiger 3 B - Extension (isbn: 978-0-230-47631-8) en su librería habitual.





TERE!

Basics writing prac	ctice Worksheet	Name:	
		Class:	
1 Write true sentences.			
watch films play games	go on excursion	help people	make things
listen to music use a com	nputer take phot	paint picture	do sports
Things I do:	Thing	s I don't do:	
I <u>play games</u>		it take photos	02
I			<u>.</u>
I			
2 Order and write.			
Do you / excursions? / on / g	go Do i	you go on excurs	ions?
2 to / Do you / listen / music?	,	0 0	
3 a computer. / I don't / use	40		
pictures. / paint / I don't			
3 Read. Make notes and wr	rite your project.		
		Read and Remen	nber!
My Notes		 At school 	
		At home	
• where I use a comput	t er : use	a computer at $_$	
at home.	and	at A	it home,
• what activities I do c	ma luse	a computer to $_$	
computer:	lals	> and _	
•at home:		shool, I use a con	
•at school:		also	





Name: _____

1 Look and complete the sentences. Then write for you.



I go on excursions.



l_____.



. 6




l ______













1_____



2 Read and write the answers.

- **1** Do you paint pictures?
- / Yes, I do.
- 2 Do you watch films?
- X No, Idon't.
- 3 Do you make things?
- **√**
- Do you do sports?
- **5** Do you use a computer?
- <u>_____</u>

3 Find, circle and write. $\downarrow \rightarrow$

Technology words

- 1 keyboard
- **2** s_____
- **3** p___n__
- **₽** m __s _
- **5** d_cu____
- **6** e ____I
- **0** p__j___
- **8** b__g
- **9** i_t__n__

р	r	i	n	t	е	r	d	r	0
r	е	f	0	m	е	d	0	r	k
0	t	b	У	b	m	j	C	j	W
j	m	0	u	С	а	b	u	S	х
е	S	r	S	t	i	_	m	U	t
С	I	е	f	n	I	0	е	r	m
t	а	S	0	i	w	g	n	е	0
i	n	t	е	r	n	е	t	е	u
Ī	р	S	u	р	S	W	S	n	S
k	е	у	b	0	а	r	d	k	е



A.O.				Ί,	
Grammar Worksheet		Na	ıme:		
)	Clo	ass:		
1 Look, read and write.					
1 Hi! My name's Joe.					
I <u>paint pictures</u> and	make	things	Idor	<u>i't take p</u>	hotos .
2 Hi! My name's Lottie.	(1, C,	X	75		
I don't I _			and I		•
3 Hi! My name's Rosie.					X
Iand I _					·
2 Write the questions.					
write play watch use	make	write			
Do you <u>write</u> for a schoolDo you a compute your homework?		emails	ı to your fan ı	nily and frie	nds?
3 Do youonline gam	nes7			things at	school?
of infe guit	163:	Do you	A	tilligs at	. 3011001:
3 Write sentences for you.					

play games	take photos	watch films do s	ports help pe	eople
make things	listen to music	use a computer	paint pictures	
			•	



2



Basics writing practice Worksheet	Class:
Write questions. Use <i>Has</i> and <i>got</i> . Answer <i>Ye</i>	es, it has or No, it hasn't.
Has the marmosetast fur?	Yes, it has.
the chameleon whiskers?	
the rabbitsoft fur?	
Choose and write.	
My favourite animal is the star tortois	e. It's got a beautiful shell.
My favourite animal is the	It's got

3 Read the notes and write your project.

Read and Remember!

 Red pandas eat bamboo and flowers.

My Notes



- · name: red panda
- · type of animal: mammal
- · description: red fur, long tail, sharp claws, black eyes
- · habitat: Asia
- · food: bamboo, flowers, eggs, small mammals and birds
- special features: live in trees, live on their own, not very active, sleep in the day

	Anim	al fa	ct	file
--	------	-------	----	------

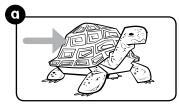
Name:
Type of animal:
Description: Red pandas have got
Habitat: Red pandas live
Food:
Special features:
•



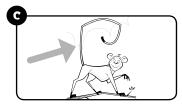


Name:	
Class:	

1 Look and label.









shell









2 Read and circle the correct picture.

- 1 It's got sharp teeth.
- 2 It's got scales.
- 3 It's got whiskers and claws.
- It's got a shell.























3 Read and complete.

legs reptile ears fur shell slow mammal tail





four legs and a short **2** _____.

It's got **3** _____ and long

______. It's very fast.



A tortoise is a **5** ______. It's got

four 6 _____ and a small head.

It's got a **1** _____ and a short

tail. It's very **8** ______.



WAS

Name:		
Class:		

1 Look and circle It's got or It hasn't got.



It's got / It hasn't got 4 a short tail.



It's got / It hasn't got sharp claws.



It's got / It hasn't got swings.



It's got / It hasn't got a long nose.




It's got / It hasn't got a shell.



It's got / It hasn't got whiskers.

2 Look and write 's got or hasn't got.

- 1 It 's got a long nose.
- 2 It ______ a big mouth.
- **3** It ______ big eyes.
- **4** It ______ big ears.
- 5 It ______ whiskers.
- **6** It ______ a long neck.
- **1** It ______ four legs.
- **8** It ______ wings.



3 Order and write the question.

- it / sharp / got / teeth? / Has Has it got sharp teeth?
- 2 got / it / Has / wings? / big _____
- 3 short / got / tail? / a / it / Has ______
- legs? / Has / got / it / two
- **5** fur? / Has / it / soft / got ______



Basics writing practice Worksheet

Name:	
Class:	

1 Write about your family. Tell a friend.

. She can't <u>ride a horse</u> .
He can't

2 Write questions. Use Can you. Answer Yes, I can or No, I can't.

- 1 <u>Can you</u> touch your toes? _____
- 2 _____ roll your arms?
- 3 _____tap your legs?

3 Read. Make notes and write your project.

My Notes



- · what I do in PE at school:
- what I can do (✓):
- · what I can't do (X):
- exercise I do after school:
- · what we do on Sports Day:

Read and Remember!

 Monday Tuesday Wednesday Thursday Friday Saturday Sunday

In PE, I ______. | can _____ | can't ______ After school on _____ On Sports Day we _____


Our families and friends can come and watch.






Name:	
Class.	
Class:	

1 Look and write the sentences. Then write for you.



2 Look, read and write.



Hi! My name's Tom. I can		Hi! My name's Anna. I can
<u>skateboard</u> and	43 (3)	, but I
, but		can't
I can't	FITTY	or

3 Read and answer for you.

0	Can you ride a bike?
0	Can you dive?
3	Can you do karate?
•	Can you rollerblade?





Name:		
Class:		

1 Look and circle can or can't.





5 I can / can't do judo.



2 I can / can't skateboard.



6 I can / can't dive.



3 I can / can't rollerblade.



l can / can't ride a horse.



I can / can't ride a bike.



8 I can / can't swim.



2 Look and write can or can't.



She <u>canv</u> play tennis.



He ______ play basketball.



2 He ______



5 She _____rollerblade.



3 She _____ play football.



6 He _____skateboard.

3 Order and write the question. Answer for you.

D	swim? / Can / you	Can you swim?	
3	a / bike? / ride / you / Can		
3	you / play / Can / football?		
Ð	dive? / you / Can		

5 you / Can / rollerblade?



Basics writing practice Worksheet

Name:	
Class:	

1 Write true sentences.

-sandwiches-	chocolate	-crisps	fruit juice	ice cream	salad	chicken
Things I like:			Things	I don't like:		
I like sandwic	ches	•	1 don't	like crisp	٧	
I			I			<u> </u>
I			I			

2 Lo	ok and read. Dra	w and write ab	out you.	
0			like ice cream, but don't yoghurt.	like
2		X	I likedon't like	but I

3 Read. Make notes and write your project.

Read and Remember!

- I like cheese and oranges.
- I don't like yoghurt or bananas.

My Notes	
•friends ha	ve lunch with:
·where I ha	ve lunch:
•food like (
food don'tmy favour	
· what my f	

At school I have lunch with
my friends
and
in the I love
and
I don't like or
My favourite is
when we have
My friend,,
likes



WAS

Name:		
Class:		

1 Write the words.



- huyotrg
- 2 ceicmrae
- 3 sbscutii
- bsrtweraresi
- 5 kcihcne
- 6 lococthea
- wsienacdsh

2 Look and write.




1 like sandwiches.



2 I don't like bananas.













3 Look and read. Then write for you.



My name's Emma. I like yoghurt and strawberries.



I don't like bananas or cheese.



My name's _____

I don't like _____

and _____





Name:	
Class:	

1 Look and circle like or don't like.



1 like / don't like sandwiches.



2 | like / don't like chocolate.



3 | like / don't like carrots.



I like / don't like strawberries.



5 I like / don't like yoghurt.



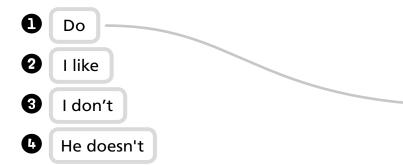
6 I like / don't like salad.

2 Look and write like or don't like.

	cheese	chicken	crisps	bananas
Taj	\odot	\odot	8	\odot
Рорру	\odot	(3)	©	\odot
Kate	\odot	\odot	\odot	\odot

- Hi! My name's Taj. I <u>like</u> chicken. I also <u>like</u> cheese and bananas. I <u>don't like</u> crisps.
- 2 Hi! My name's Poppy. I _____ cheese, but I ____ chicken.
 I ____ crisps and bananas.
- 3 Hi! My name's Kate. I _____ chicken, but I _____ crisps.
 I also _____ cheese and bananas.

3 Read and match.



like yoghurt.

likes fruit juice.

you like sandwiches?

like bread, but he likes crisps.

bananas and strawberries.

© Macmillan Publishers Limited. 2013

She



5

Basics writing practice Worksheet

Name:		
Class:		
C1U55:		

1	Write	fivo	questions.
•	AAIICE	HVE	questions.

What time do you	get up	?
2 What time do you		?
3		?
.		?

ave breakfast	go to	o school

have a shower get up

go to bed have dinner

have lunch go home

2 Look at Activity 1. Answer for you.

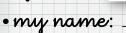
1 get up at seven o'clock.	•
2	6

3 Read. Make notes and write your project.

Read	and	Remember!
------	-----	-----------

• I get up at seven o'clock.

My Notes



·where | live:

• my daily school routine: get up at _____, have breakfast at _____, go to school at _____, have lunch at _____, go home at _____

- what I do after school:

Iviy name is
I live in
I get up at
o'clock in the morning.
I have breakfast at
o'clock. I go
to school at
o'clock. I have lunch at
I go home at
After school
I have dinner
ato'clock.
I go to bed at

Look up information on the internet with an adult to extend your project.

o'clock.

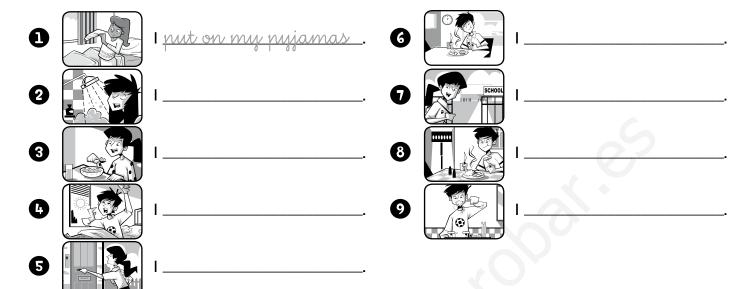




d [07:45]

Name: _____

1 Look and write.

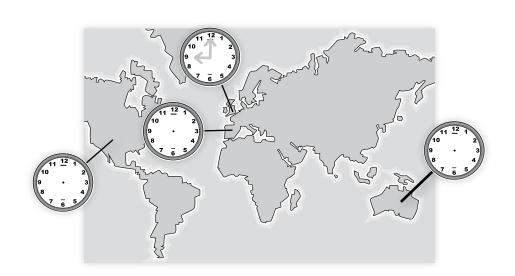


2 Read and circle.

- - 2 half past three (0.03:30) (0.03:15)
 - 3 twelve o'clock $0^{\binom{11}{0}} \stackrel{12}{\underset{8}{\checkmark}} \stackrel{1}{\underset{4}{\checkmark}}$ **b** 12:15 $0^{\binom{11}{0}} \stackrel{12}{\underset{8}{\checkmark}} \stackrel{1}{\underset{4}{\checkmark}}$ **d** 12:00

3 Read and draw.

- 1 It's nine o'clock in the morning in England.
- 2 It's ten o'clock in the morning in Spain.
- 3 It's four o'clock in the morning in America.
- It's six o'clock in the evening in Australia.







Name:			
Class			

1 Look and write.





to school.



my teeth.



lunch.



a shower.



home.



breakfast.



dinner.

2 Read and match.

U	L	ı go	

brush your teeth every day?

He goes

has lunch at half past twelve.

She gets up

to school at eight o'clock.

I don't

at seven o'clock.

Do you

go to bed at half past eight.

He

home at three o'clock.

3 Read. Write the answers for you.

0	Do you get up at six oʻclock?	No, I don't. I get up at eight o'clock.
0	Do you have breakfast every day?	
3	Do you have dinner at eight o'clock?	
0	Do you brush your teeth every day?	
6	Do you go to bed at half past nine?	





Basics writing practice Worksheet

Name:	
Class	

1 Read, look and number

I'm playing volleyball.

I'm playing Frisbee.



I'm fishing.









2 Write sentences.

starfish

bird

seahorse

lizard

Animals that live in the sea:

A <u>seahorse lives in the sea</u>.

Animals that don't live in the sea:

A bird doesn't live in the sea.

Α_____.

3 Read. Make notes and write your project.

Read and Remember!

- Dear Ellie,
- Love from Clare

My Notes

- I'm having a great /good / terrible time.
- · where I'm staying:
- the weather: _____
- · what I'm doing:
- It's interesting / boring / exciting / fun.

Dear _____,
I hope you are well. I'm
having a great time. We're
staying in a _____.
It's brilliant! Today it's

and ____

I'm _____ and _____. It's interesting

and fun. I don't want the holiday to end! See you soon!

Love from





Extension Worksheet 1

1 Write and match.

1 I'm <u>swimming</u> in the sea. &

2 I'm ______shells.

3 I'm _____.

l'm _____ in the shade.


5 I'm _____ a sandcastle.

6 I'm ______ Frisbee.

1'm ______ volleyball.

8 I'm ______ on sun cream.

Name: _____



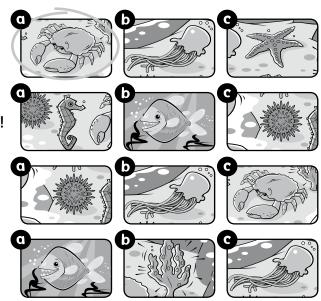
2 Read and circle.

- 1 What are you do / doing?
- 2 I'm / I swimming in the sea.
- 3 Are / Is you fishing?

- Are you make / making a sandcastle?
- **5** He's **fishing** / **lying** in the shade.
- **6** They're **playing** / **collecting** volleyball.

3 Read and circle the correct picture.

- 1 It's walking sideways and looking for food.
- 2 It's got sharp spikes. Be careful not to touch it!
- **3** It's catching tiny animals with its tentacles.
- Many little fish are hiding in here.







Name:		
Class:		

1 Look, read and tick (\checkmark) .



I'm collecting shells.

I'm fishing.



I'm playing with a bat and ball.





I'm making a sandcastle.

I'm snorkelling.



I'm putting on sun cream.

I'm lying in the shade.



I'm playing Frisbee.
I'm making a sandcastle.



I'm swimming in the sea.

I'm snorkelling.

2 Look and write.

- 1 He's morkelling.
- 2 They're
- 3 ____
- •
- **6**
- 8 _____



3 Order and write.

- **1** doing? / What / you / are
- 2 they / Are / volleyball? / playing
- 3 lying / We're / the / in / shade.
- making / sandcastle. / I'm / a

VVhat	are non	doina?	
	Ø	Ø	



Basics writing practice Worksheet

		Class:
rder and write.		
half past ten. / He goes	s to bed / at /	
feathers. / A fish / hasn	n't got /	
ead and write.	food mountains vil	lage carrots stones meat
story of stone soup		
on, Dina, Boris and Kla	ıra are hikers. They walk in	the 1
many days. They're ver	y hungry. They arrive in a	2 The
ple don't want to share	e their 3	So the hikers put water
6	in a pot on their c	amping stove. The people of the
		ons, 5
ge come and watch. Th		
_		
_		
atoes and 6	to go in tl	ne pot. The stone soup is delicious
_	rite your project.	Read and Remember! Sara is very good. David and Jo are excellent.
ead the notes and w	to go in the virite your project.	Read and Remember! • Sara is very good. • David and Jo are excellent.
ead the notes and we have the play:	rite your project. Revi	Read and Remember! Sara is very good. David and Jo are excellent.
ead the notes and w	rite your project. Revi	Read and Remember! • Sara is very good. • David and Jo are excellent. • week you can see
ead the notes and we have the play: • who the play is	rite your project. Revi This 'about:	Read and Remember! Sara is very good. David and Jo are excellent. week you can see , a play by The play is t The
ead the notes and we have the play:	rite your project. Revi This ' about: thin	Read and Remember! Sara is very good. David and Jo are excellent. week you can see in a play by The play is the gs that are good are
ead the notes and we have the play: • who the play is	rite your project. Revi This ' about: thin	Read and Remember! Sara is very good. David and Jo are excellent. week you can see , a play by The play is t The
ead the notes and we have Notes • the play: • what the play is t	rite your project. Revi This 'about: about: thin the viic, lights,	Read and Remember! Sara is very good. David and Jo are excellent. week you can see in a play by The play is that are good are
ead the notes and we have a substitute of the play: • who the play is the pla	rite your project. Revi This '- sabout: about: thin the is av also also also also also also also also	Read and Remember! Sara is very good. David and Jo are excellent. week you can see in a play by The play is that are good are and the
ead the notes and we have Notes • the play: • what the play is t	rite your project. Revi This 'about: about: thin the is av aracters:	Read and Remember! • Sara is very good. • David and Jo are excellent. ew week you can see

Name:





Name:		
Class:		

1 Look and label.











programme

2 Read and write.

1 The <u>audience</u> is watching the play.

2 Sam is ______ shells.

3 A tortoise has got a hard ______

I like chicken, but I ______ bananas.

5 I ______ rollerblade, but I can't ice skate.

6 A tiger has got four _____ and a long _____.

3 Read, look and write the sentences.

It's the Tiger Street Club Review. Come and watch our show.

Look at our



make-up and



We're nearly ready to go.

We're the



_____, we're on



We're wearing

You're our

_____, too.

_____, and the play is just for you!





Name:		
Class:		

1 Look, read and write the 'ing' form.

print help write make design help



2 Look and circle the correct words.

- The tiger's got / hasn't got a short tail. It's got / hasn't got whiskers.
- The parrot's got / hasn't got wings. It's got / hasn't got a shell.
- 3 The elephant's got / hasn't got a long nose. It's got / hasn't got claws.

3 Read and match.

0	What's	are you?
2	How old	ride a bike?
3	Do you go	things in your free time?
0	Can you	your name?
6	Do you make	to school at nine o'clock?

